Sage 50 Accounts Banking Excellence Webinar Series

#3 - Mastering Bank Reconciliation

Presented by: Michael Cox

Start time: 11am (approx. 45 mins)

Sage

Banking Excellence 2025

Sage 50 Accounts



Banking Excellence Webinar Series

To earn your digital badge, simply attend any 6 of the 8 Banking Excellence webinar topics plus the Quiz.

- #1 Simplifying bank transactions Your guide to payments, receipts and transfers
- **#2** Managing Customer Receipts and Supplier Payments in Sage 50
- **#3** Reconcile with confidence Mastering Bank Reconciliation in Sage 50
- #4 Revolutionise your banking with Sage 50 Bank Feeds
- **#5** Simplify your routines Work smarter with Bank Recurring items
- #6 Clean up your accounts Correcting bank errors in Sage 50
- **#7** Fast finance Harness the power of E-Payments in Sage 50

#8 - Payment-ready invoices: Adding your bank information to your invoices in Sage 50

#Quiz - Bank on your knowledge: Sage 50 Accounts Quiz



Register now



What's covered in today's webinar?

- What is a reconciliation?
- Demonstrations
 - Settings
 - Reconciling
 - What happens
- Bank feeds Overview
- Further Support / Q&A





What is a reconciliation?

• The process of matching your Sage Accounts transactions to those transactions on your bank statement.

Benefits

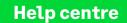
• Accuracy / Security / Cash flow.

How often?

Monthly / Weekly / Daily.

Bank feeds

- A free secure service.
- Download your bank transactions and then match them to your Sage transactions.
- Set up rules to automatically post transactions in Sage Accounts.





Demonstrations





© 2025 The Sage Group plc, or its licensors. All rights reserved

Statement Summary

- Statement Reference
 - Automatically populates with the account reference and date.
 - Can be amended.
- Ending Balance and Statement Date

 Enter the closing balance and date of the statement.
- Interest Earned / Account Charges
 - If these appear on your statement, they can be added at this point.
 - Interest and charges can also be entered within the Reconcile window.

Statement S	Summary				×
				2	Help
Bank: 120	00 🗸	Bank Current Acco	ount		
Statement R	leference :	1200 2023-09-29	01		
End	ding Balance :	-1139.00 冒	Statement Date :	29/09/2023 📻	
Need to rev	erse a previous	s reconciliation for th	nis bank account?	Reverse a reconcilia	ation
Interest Earn	ied :				
Amount :	0.00 📅 [Date : 29/09/2023	5 NC :	✓ TC: T9 0.00	*
Account Char	rges :				
Amount :	0.00 📅 [Date : 29/09/2023	5 NC :	✓ TC: T2 0.00	*
			Г	OK Car	ncel



Last reconciled balance

- The Last reconciled balance is the Matched Balance from your last reconciliation.
- It should match the opening balance on your statement.

and the second second	•••	-		
The last re	conciled b	halance r	has cha	nded
				ngea

Reconcile - 120	0 - Bank (Current A	ccount						-	_		×
											?) <u>Help</u>
à 🔳			1		-	2	<u> N</u>		×			
View Report	Bank	Bank	Customer	Supplier	Customer	Supplier	Bank	Print list	Send to			
istory	receipt p	payment	receipt	payment	refund	refund	transfer		Excel			
ve time on bank rec	onciliation	with Bank	c feeds.	Find ou	<u>t more</u>							2
tatement reference	1200 2	023-09-29	901	/	End date	29/09/20	023 📅	End b	alance		-1139.	.00
n-matched transacti	ons											
Date 🔺	No.	Reference	e Deta	ails			Payments	; F	leceipts	~	Find.	
2/09/2023	5	14578	Sale	s Receipt					500.00		-	
3/09/2023	6		Pure	hase Payn	nent		700.00)		_ L	Swap	0
4/09/2023	7	Rent	Ren	t			780.00)		-	Clear	r
5/09/2023	8		Cou	nter sales					210.00		Cicai	
7/09/2023	9	C0912	Cou	nter sales					36.00			
9/09/2023	10	C0913	Cou	nter sales					120.00			
0/09/2023	11	C0917	Cou	nter sales					330.00			
1/09/2023	12	D/D	Insu	irance - Bu	ildings		60.00)				0.0
2/09/2023	13	CHQ001	28 Prin	ting - leafle	ets		300.00)		~		
											Match	>>
)ate	No. Refe	erence II)etails		p	ayments	Recei	nts	Balance	h r	<< Unm	atch
	O/Ba			iled balanc		aymenta	Recei		1000.00		<< onin	attri
	U/ba	я L	astrecond	lieu Dalariu	e				1000.00			0.0
									-	┛┝		
										~ -		
											-	
											•	
atched transactions												
atched transactions		avmente	Total Do	reinte		Matek	ad Balance	Statemor	t Balance	- Dif	foronce	
ook Balance		ayments	Total Re			Match		= Statemer		e = Dif		
		ayments 0.00	Total Re	ceipts 0.00		Match	ned Balance 1000.00		nt Balance •1139.00	e = Dif	ference 2139	.00
ook Balance			Total Re			Match				e = Dif		.00




Match your transactions

- Work through your bank statement.
 Select the equivalent Sage transaction(s) then click Match.
- Matched transactions move to the lower box.
- Missing transactions can be entered via the toolbar options.
- Progress can be saved and returned to later.

Reconcile - 120	00 - Bank Current	Account					-		>
									He
		1	<u> </u>	2					
View Report history	Bank Bank receipt payment	Customer Supplier receipt payment			Bank transfer	Printlist Sen Ex			
ave time on bank re	conciliation with Ba	nk feeds. <u>Find ou</u>	it more						
Statement reference	1200 2023-09-	29 01 💉	End date	29/09/20)23 📅	End balar	nce	-1139	9.00
Jn-matched transac	tions								
Date 🔺	No. Referen	ice Details			Payments	Rece	eipts 🔺	Find	
02/09/2023	5 14578	Sales Receipt				500	0.00		
03/09/2023	6	Purchase Pay	ment		700.00		=	Swa	ар
04/09/2023	7 Rent	Rent			780.00		-	Clei	ar
05/09/2023	8	Counter sales				210	0.00		
07/09/2023	9 C0912					36	6.00		
09/09/2023	10 C0913	Counter sales				120	0.00		
10/09/2023	11 C0917	Counter sales				330	0.00		
11/09/2023	12 D/D	Insurance - Bu	uildings		60.00				0.0
12/09/2023	13 CHQ00	128 Printing - leaf	ets		300.00		\sim	Match	
· · · · · ·	er la c						2		
Date	No. Reference	Details		ayments	Receip		ance \land	<< Unr	natch
	O/Bal	Last reconciled balance	:e			1000	0.00		0.0
								\bullet	
latched transaction	۹								
	-								
Book Balance	Total Payments	s Total Receipts		Match	ed Balance	– Statement Ba	alance = D	ifference	
1120.00	0.0	0.00			1000.00	-113	39.00	213	9.00
-1139.00			1						
-1139.00									
-1139.00									



Bank feeds



Bank feeds

Overview

Connecting your account to a bank feed helps to streamline the reconciliation process and saves you time.

- Download transactions from your bank.
- Match them against existing Sage transactions or post new ones on the go.
- Create and manage rules to automatically post transactions into your accounts.

Note: Bank feeds are a one-way link, information is not sent from Sage Accounts to your bank.



Grow your knowledge

Find out more about our 1-2-1 Bespoke training options.

With training bundles including

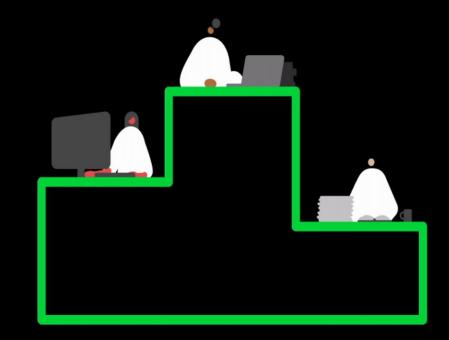
- Stock control
- Construction Industry
- Banking

Sage

- Debtors and creditors
- Sage Professional features

Revolutionise your business management and unlock the full potential of your software.

Email us at <u>ukisageuniversity@sage.com</u> for a personalised quote



Thank you!

Please take a minute to complete the survey as you leave.

You'll receive a follow-up email containing links to register for future webinars and watch recordings.



© 2025 The Sage Group plc or its licensors. All rights reserved. Sage, Sage logos, and Sage product and service names mentioned herein are the trademarks of Sage Global Services Limited or its licensors. All other trademarks are the property of their respective owners.